www.PumpAgents.com

PumpAgents.com - Click here for Pricing/Ordering





MARINE PRODUCT DATA SHEET

OEM: 357-102-00 (1100 GPH) AFTERMARKET: 357-102-10 (1100 GPH)

Everything you are looking for in an aerator pump. Our tough, high density nylon housing and heavy duty water cooled motor give the SHURflo Aerator Pumps unparalleled reliability. Patented anti-airlock feature allows the pump to clear trapped air in rough water or when the boat is anchored. All Piranha Series Aerator Pumps have a removable cartridge for easy cleaning.

TYPICAL APPLICATIONS

12V DC Bait/Livewell Application. For other applications, contact SHURflo.

PUMP

Type: Centrifugal Pump
Port (Outlet): 1 1/8" Barb
Port (Inlet): 3/4" NPS-M
Liquid: 130 °F [54 °C] Max
Prime: Flooded Inlet

Inlet PSI: 30 PSI [2.1 Bar] Max

Run Dry: No

ELECTRICAL

Motor: 12VDC Permanent Magnet, Continuous Duty

Protection: External Fuse

Leads: 6 ft (1.8M) Tinned, 16 AWG Fuse: 6 Amp Recommended

Control: No Control

MATERIALS

Housing: High Strength Nylon Impeller: high Strength Nylon Hardware: Stainless Steel

APPROVALS

Ignition Protected, CE, ISO 8846

WARRANTY

2 Year Limited Warranty See SB-1050 For Full Warranty Details

SHIPPING


Net Weight (Boxed): 1.5 Lb (0.68 Kg) each Carton Weight: 27 Lb [12.2 Kg]

Pumps in Carton: 18

Carton Size: 24"L x 18"W x 11" H [61 cm x 46 cm x 28 cm]

RELATED DOCUMENTS

Catalog: MS-030-140
Installation Manual: 911-611-00
Maintenance: 911-611-00
Applications Spec Guide: MS-020-005
Warranty: SB-1050

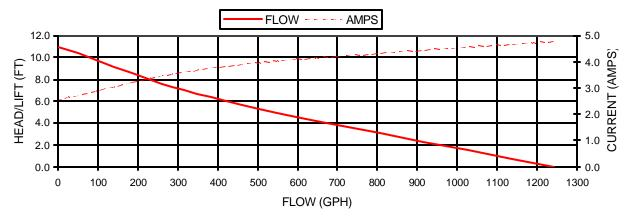




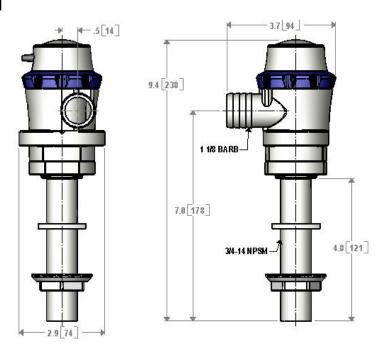
www.PumpAgents.com
PumpAgents.com - Click here for Pricing/Ordering

PERFORMANCE @ 13.6V DC

PRESSURE		FLOW		CURRENT
METERS	FT OF HEAD	GPH	LPH	AMPS
0.0	0	1242	4700	4.80
1.80	6	420	1590	3.84
3.30	11	0.0	0.0	2.57



DIMENSIONS [mm]







www.PumpAgents.com

For technical advice or service please take your pump into your local pump service center.

To order pump or parts or for pricing please go to the following links:

Shurflo Pumps Home >>

Shurflo Pumps stock list >>